as of 31 December 2008

Princess Private Equity Holding Limited

Investment holding company traded on the Frankfurt Stock Exchange and on the London Stock Exchange

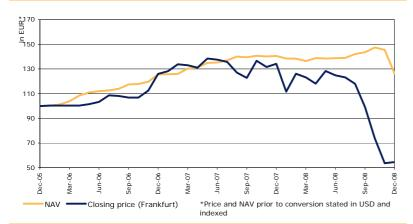
Princess Private Equity Holding Limited ("Princess") is an investment holding company domiciled in Guernsey that invests in private market investments. Investments include primary and secondary fund investments, direct investments and listed private equity. Princess aims to provide shareholders with long-term capital growth and an attractive dividend yield in the mid- to long-term. The shares are traded on the Frankfurt Stock Exchange (in the form of co-ownership interests in a global bearer certificate) and on the London Stock Exchange.

Key facts					
Frankfurt	London				
PEY1	PEY				
PEYGz.DE/PEYGz.F	PEY.L				
PEY1 GR	PEY LN				
AOLBRM	AOLBRL				
DE000A0LBRM2	GG00B28C2R28				
2 830 461	2 830 461				
12.05.1999					
	EUR				
EUR 0.3	0 (20/06/2008)				
	Frankfurt PEY1 PEYGz.DE/PEYGz.F PEY1 GR AOLBRM DE000AOLBRM2 2 830 461 12				

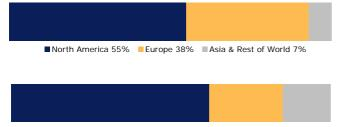
Key figures						
	31.12.2008	30.11.2008	YTD			
Net asset value (NAV)	EUR 8.39	EUR 9.66				
Net asset value (NAV) incl. dividend	EUR 9.21	EUR 10.60	-10.1%			
Investment level	96.18%	97.76%				
Overcommitment	59.94%	56.57%				
Closing price Frankfurt	EUR 3.10	EUR 3.05	-59.3%			
Premium	-63.05%	-68.43%				
Closing price London	EUR 3.05	EUR 2.80	-60.4%			
Premium	-63.65%	-70.98%				

Where applicable, returns are calculated according to the standard BVI-method of the Bundesverband Investment and Asset Management and may be subject to decimal rounding.

NAV and price development (including dividends)



PE investments by regions and financing stages



■Buyout 62% ■Venture Capital 23% ■Special Situations 15%

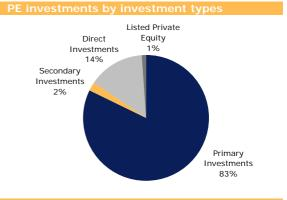
Monthly commentary

rincess

The net asset value (NAV) of Princess decreased by 13.1% in December, closing the year at an unaudited value of EUR 8.39 per share. This result is estimated on the basis of currently available information and is subject to review in the preparation of the annual financial statements. A significant contributor to the unfavorable December performance were the foreign exchange movements. The gains on the US dollar achieved in the previous months were offset by the sharp US dollar depreciation towards year end, contributing a negative 4.8% to the net asset value in December.

Revaluations of investments resulted in an overall net decrease of 7.9%. Thereof, valuation adjustments as reported by the underlying general partners had a negative effect of 4.9%, while fair value adjustments made by Princess' investment advisor Partners Group, including unrealized losses relating to mark-to-market adjustments of public positions, accounted for a 3.0% decline in net asset value. As noted in the November monthly report, these adjustments had already been anticipated given the downturn in public markets as well as the macroeconomic environment and mainly stem from the large cap buyout segment.

With the adjustments being based on "fair value", they reflect the market environment but do not lend themselves as objective measures for the operational performance of the underlying portfolio companies. Due to the long-term, valueadding investment philosophy of private equity, general partners are not required to sell their holdings at current prices, but can keep on developing their portfolio companies and exit them once conditions have normalized. Until the point of exit, valuation adjustments therefore represent unrealized losses.



Recent commitment

Partnership/Company	Financing stage	Region	Vintage	Size in m	Month
Media and Communications Company	Buyout	North Ameica	2008	EUR 1.6	Aug 08
Xanit Hospital Internacional	Buyout	Europe	2008	EUR 2.0	June 08
Cengage	Buyout	North America	2008	EUR 0.4	May 08
Ares Corporate Opportunities Fund III, L.P.	Buyout	North America	2008	USD 10.0	Apr 08
Aksia Capital III, L.P.	Buyout	Europe	2005	EUR 3.0	Mar 08

The accompanying notes form an integral part of this report.

*Pooling vehicles at no additional fees

Monthly Report

as of 31 December 2008

Princess Private Equity Holding Limited

Investment holding company traded on the Frankfurt Stock Exchange and on the London Stock Exchange

Definitions

rincess

This Newsletter is produced based on information available on the last working day of the month.

On a bondholders' meeting on 5 December 2006, bondholders approved to amend the terms and conditions of the Bonds by entering into a fifth supplemental trust deed with Law Debenture Trustees Limited (the "Fourth Supplemental Trust Deed") giving the Company a mandatory conversion right. Accordingly the Company was granted the right (the "Mandatory Conversion Right") to convert all of the Bonds into Co-ownership Interests. On 8 December 2006 each bond has been converted into 10 Ordinary shares deliverable in the form of Co-ownership Interests in a global bearer certificate issued by Clearstream, Frankfurt such that each Co-ownership Interest in a global bearer certificate carries rights corresponding to one Ordinary Share.

The conversion of 700,000 convertible bonds at a par value of USD 1,000 each at USD 100 per share resulted in the issuance of 7,000,000 Ordinary Shares. 10,000 shares were already issued and outstanding leading to a total amount of 7,010,000 issued and outstanding Ordinary shares. The Extraordinary Shareholder Meeting of the holders of ordinary shares in Princess Private Equity Holding Limited on 12 October 2007 agreed on a 1 to 10 share split according to which each ordinary share was subdivided into 10 ordinary shares. The share split became effective after close of trading on 12 October 2007.

The Net asset value ("NAV") is calculated based on a total of 70,100,000 shares outstanding

Net asset value (NAV)	The net asset value, as described in the Prospectus dated 12 October 2007, equals the total assets less liabilities due in one year of the company calculated in accordance with the International Financial Reporting Standard ("IFRS").
Closing price	Last price paid on the Frankfurt Stock Exchange or on the London Stock Exchange on the respective date
Premium/Discount	Closing price divided by NAV
Market capitalization	Closing price multiplied by number of issued and outstandig shares
Value of private equity investments	Private equity investments are being held at fair value as required under the Company's adopted accounting standards IFRS.
Investment level	The lesser of 100% or the value of private equity investments divided by NAV
Overcommitment	Unfunded commitments less net current assets plus use of credit facility divided by NAV
Total Return	Total return is calculated according the standard BVI-method of the Bundesverband Investment and Asset Management.
Frankfurt Stock Exchange ("Frankfurt")	First listing on 13/12/2006. The shares deliverable in the form of co-ownership interests in a global bearer certificate are admitted to trading on the regulated market (Reglementierter Markt) with concurrent admission to trading on the segment of the regulated market with additional post-admission obligations (Prime Standard).
London Stock Exchange ("London")	First listing on 01/11/2007. Shares are admitted to the Official List.
Regions	
North America	North America
Europe	European Union & European Free Trade Association
Asia & RoW	Asia & Rest of World
Financing stages	
Private Equity (PE)	Investments in companies, which typically are not publicly traded and in which the investor may significantly influence the management, and other investments of similar character.
Venture Capital (VC)	Financing for companies typically in their build-up phase. Seed Stage describes the period where product feasibility is confirmed; Early Stage involves the identification of the position in the market, the establishment of production lines and the development of marketing channels; Later Stage portrays the subsequent rapid expansion phase of a young company.
Buyout (BO)	Acquisition of a controlling stake in a company, typically with financial or managerial reorganization needs. Small/mid/large size buyout refers to the enterprise value of the acquired company. Whereas the bandwidths for Europe are set at <eur 100m="" 100m-eur="" 400m="" eur=""></eur> EUR 400m, US bandwidths are at <usd 1bn="" 300m="" 300m-usd="" usd=""></usd> USD 1bn for small/mid/large size buyout respectively.
Special Situations (SS)	Any form of investment that falls within the definition of private equity but cannot be attributed to venture capital or buyout as described above. Special situations includes mezzanine, turnaround, distressed and other investments.

Contact details

Princess Private Equity Holding Limited Tudor House P.O. Box 477 St. Peter Port Guernsey, GY1 1BT Channel Islands www.princess-privateequity.net Investor Relations Phone: +44 (0)1481 730 946 Fax: +44 (0)1481 730 947 Email: princess@princess-privateequity.net

This document is not intended to be an investment advertisement or sales instrument; it constitutes neither an offer nor an attempt to solicit offers for the product described herein. This report was prepared using financial information contained in the company's books and records as of the reporting date. This information is believed to be accurate but has not been audited by any third party. This report describes past performance, which may not be indicative of future results. The company does not accept any liability for actions taken on the basis of the information provided. Approved by Partners Group (UK) Ltd., authorised and regulated by the Financial Services Authority in the United Kingdom